Brussels Airport, een sociaaleconomische motor voor de regio's

Brussels Airport, un moteur socioéconomique pour des régions

- ≥ 13.30u Welkom
- ≥ 13.40u Inleiding
 - ☐ Impact op economische groei en werkgelegenheid

 ☐ Versterking van Brussels Airport

 ☐ Europees perspectief

 Aandachtpunten
- ≥ 14.40u Visie Vlaamse en Brusselse Regering
- ≥ 15.10u Debat
- ≥ 15.55u Vragen of opmerkingen?
- ≥ 16.15u Uitleiding
- ≥ 16.30u Netwerkreceptie

- ≥ 13h30 Mot de bienvenue
- ≥ 13h40 Introduction
 - ≥ Impact sur la croissance économique et sur l'emploi
 ≥ Renforcement de Brussels Airport
 ≥ La perspective européenne
 ≥ Points d'attention
- ≥ 14h40 Vision Gouvernement flamand et bruxellois
- ≥ 15h10 Débat
- ≥ 15h55 Questions ou remarques?
- ≥ 16h15 Mot de clôture
- ≥ 16h30 Réception et mise en réseau







Welkom - Bienvenu

RESOC-ondervoorzitter Vice-président du RESOC

Steven Marchand

ABVV







"Impact van Brussels Airport op economische groei en werkgelegenheid in België"

"Impact de Brussels Airport sur la croissance économique et sur l'emploi en Belgique "

Saskia Vennix

Nationale Bank van België Banque Nationale de Belgique








Economic importance of air transport and airport activities in Belgium

Zaventem, 22nd September 2015

Saskia Vennix





Outline

- ► Economic importance of Belgian air transport and airport activities as a whole
- ► Economic importance of airport activities in Belgium
- ▶ Brussels Airport



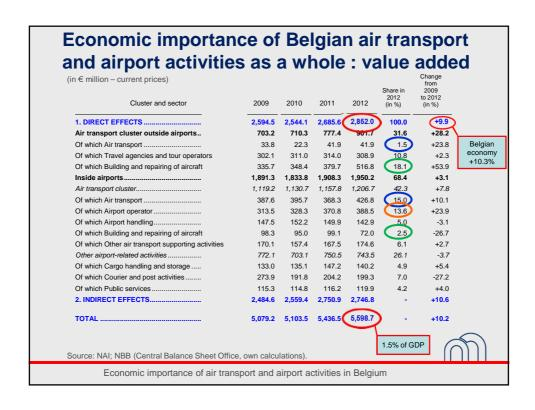
Economic importance of air transport and airport activities in Belgium

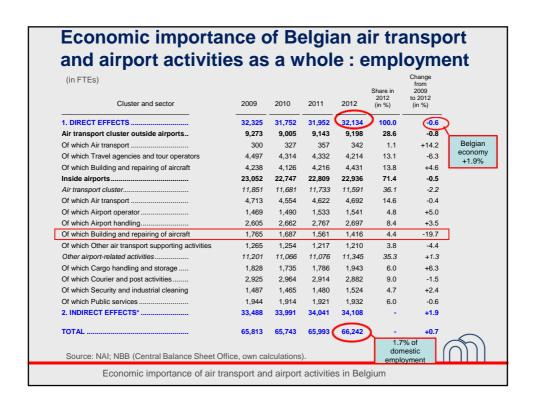
Outline

- ► Economic importance of Belgian air transport and airport activities as a whole
- ► Economic importance of airport activities in Belgium
- Brussels Airport



Economic importance of air transport and airport activities in Belgium





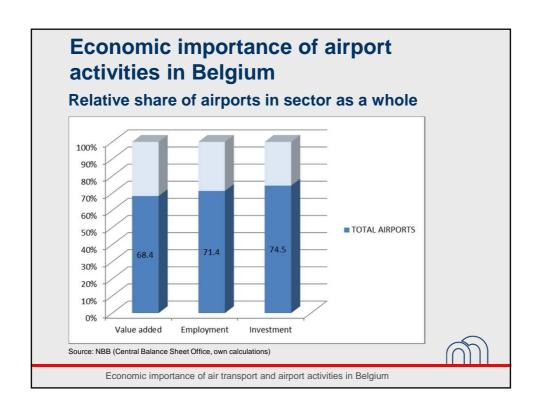
(in € million – current prices) Cluster and sector	2009	2010	2011	2012	Share in 2012 (in %)	from 2009 to 2012 (in %)
Ciustei and sector					(111 /0)	(111 /0)
Air transport cluster outside airports	133.4	109.4	93.3	89.1	25.5	-33.2
Of which Air transport	40.7	9.4	3.0	4.3	1.2	-89.4
Of which Building and repairing of aircraft	31.5	49.6	52.5	47.2	13.5	+49.9
Of which Other air transport supporting activities	34.4	23.2	11.8	13.9	4.0	-59.6
Inside airports	254.6	162.6	206.9	260.0	74.5	+2.1
Air transport cluster	188.9	93.7	96.2	162.1	46.4	-14.2
Of which Air transport	39.9	11.7	26.7	55.7	15.9	+39.6
Of which Airport operator	75.5	40.4	46.0	72.5	20.8	-4.0
Of which Building and repairing of aircraft	8.0	7.7	3.4	5.7	1.6	-27.9
Of which Other air transport supporting activities	61.5	31.6	16.6	16.4	4.7	-73.4
Other airport-related activities	65.8	68.9	110.7	97.9	28.0	+48.9
Of which Courier and post activities	12.9	7.5	23.4	12.1	3.5	-6.1
Of which Other services	30.7	42.8	66.1	62.0	17.8	+101.7
TOTAL	388.0	272.0	300.2	349.1	100.0	-10.0

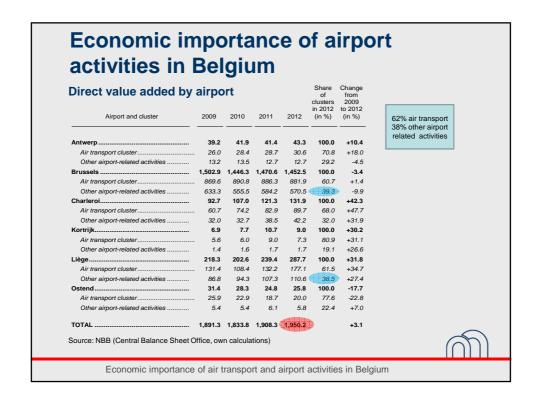
Outline

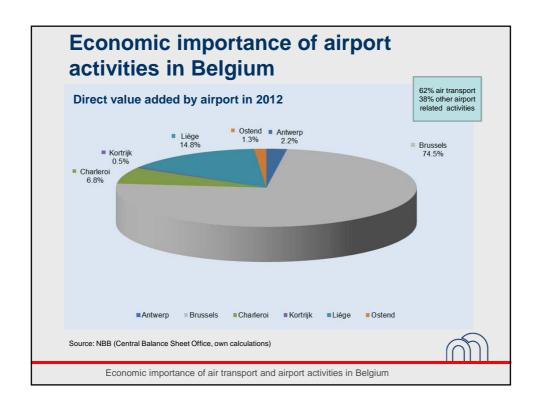
- ► Economic importance of Belgian air transport and airport activities as a whole
- ► Economic importance of airport activities in Belgium
- ▶ Brussels Airport

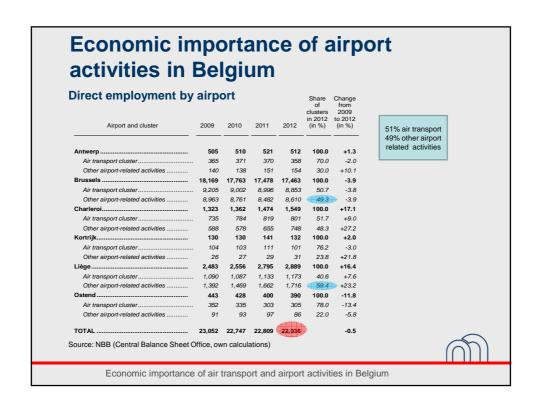


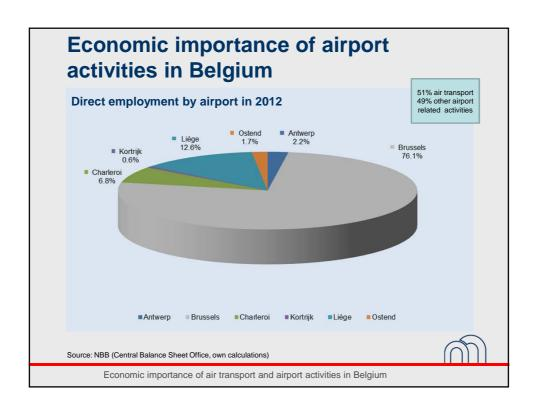
Economic importance of air transport and airport activities in Belgium











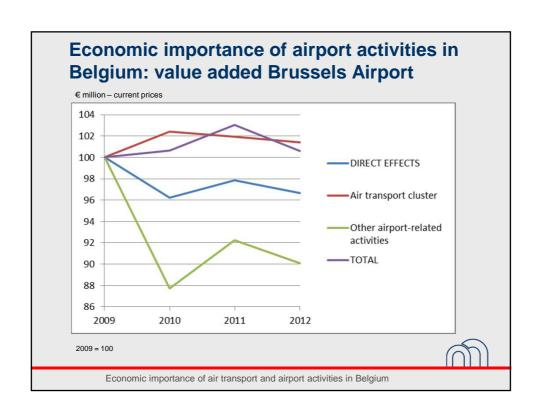
Outline

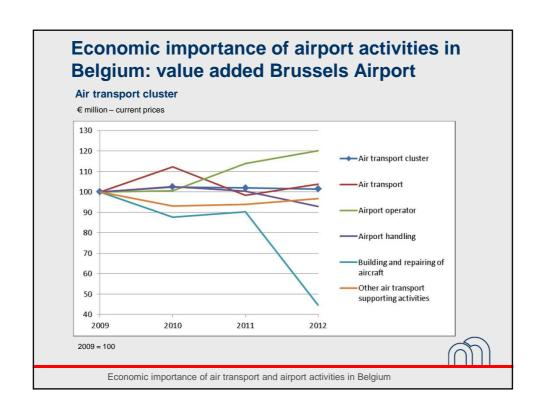
- ► Economic importance of Belgian air transport and airport activities as a whole
- ► Economic importance of airport activities in Belgium
- ▶ Brussels Airport

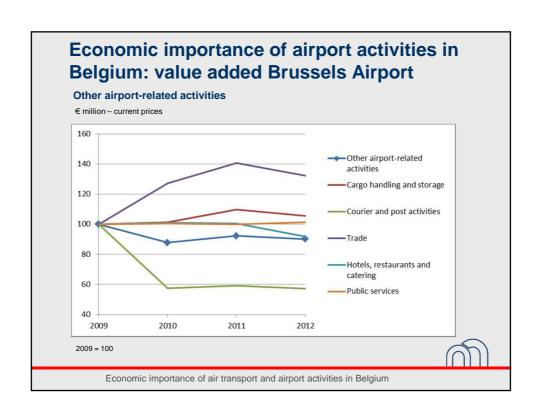


Economic importance of air transport and airport activities in Belgium

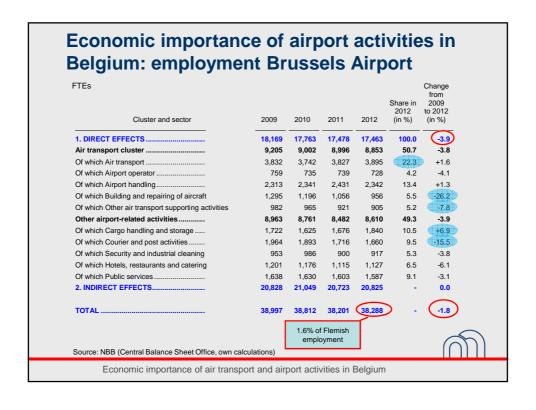
€ million – current prices Cluster and sector	2009	2010	2011	2012	Share in 2012 (in %)	from 2009 to 2013 (in %)
1. DIRECT EFFECTS	1,502.9	1,446.3	1,470.6	1,452.5	100.0	-3
Air transport cluster	869.6	890.8	886.3	881.9	60.7	+1
Of which Air transport	276.8	310.6	272.3	287.1	19.8	+3
Of which Airport operator	256.8	258.4	292.4	308.7	21.3	+20
Of which Airport handling	131.8	135.3	132.3	122.4	8.4	-7
Of which Building and repairing of aircraft	64.7	56.7	58.4	28.9	2.0	-55
Of which Other air transport supporting activities	137.8	128.4	129.5	133.3	9.2	-3
Other airport-related activities	633.3	555.5	584.2	570.5	39.3	-9
Of which Cargo handling and storage	125.6	127.2	137.9	132.4	9.1	+5
Of which Courier and post activities	211.2	121.1	124.7	120.5	8.3	-42
Of which Trade	37.4	47.6	52.6	49.4	3.4	+32
Of which Hotels, restaurants and catering	61.8	62.4	62.1	56.7	3.9	-8
Of which Public services	96.7	97.2	96.5	98.0	6.8	+1
2. INDIRECT EFFECTS	1,515.1	1,591.3	1,639.1	1,583.2	-	+4
TOTAL	3,018.0	3,037.6	3,109.7	3,035.7) -	(+0

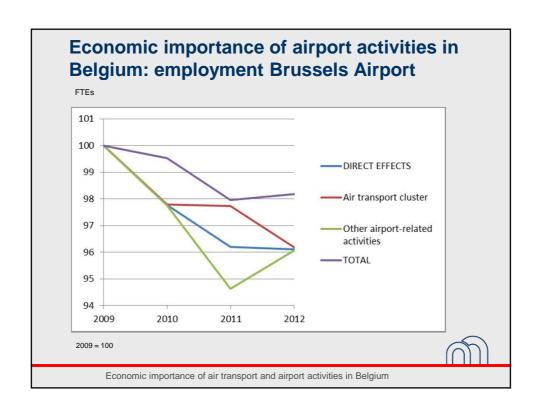


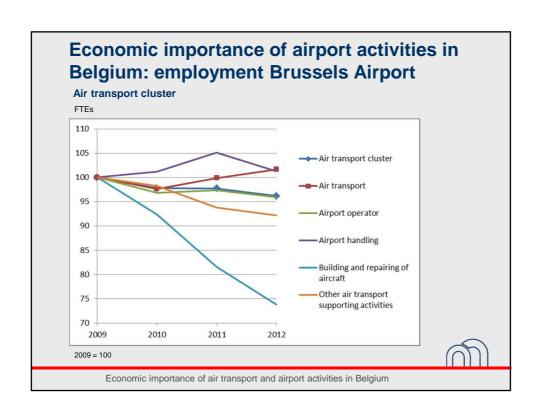


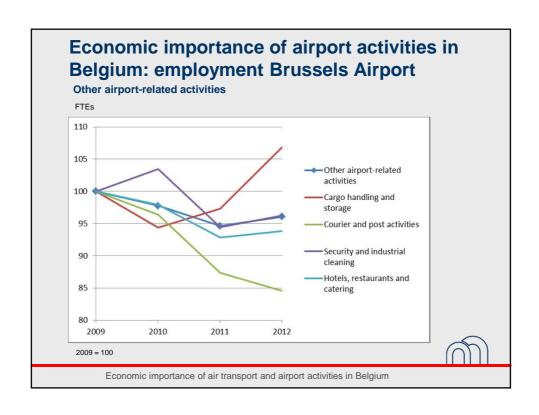


of company or organisation s Airport Company	Sector Airport operator
' '	Airport operator
- Atalia	Airport operator
s Airlines	Air transport
ontrol	Other air transport supporting activities
ines Belgium	Air transport
ort Belgium	Airport handling
iation	Courier and post activities
Air Force	Public services
tner Belgium	Airport handling
Sky Shops	Trade
press Belgium	Courier and post activities
Shar	e in total 64%
r	lines Belgium ort Belgium viation I Air Force rtner Belgium I Sky Shops opress Belgium


























Transportpolen

Motor van welvaart en welzijn



Luchthavens zijn de belangrijkste knooppunten van deze eeuw

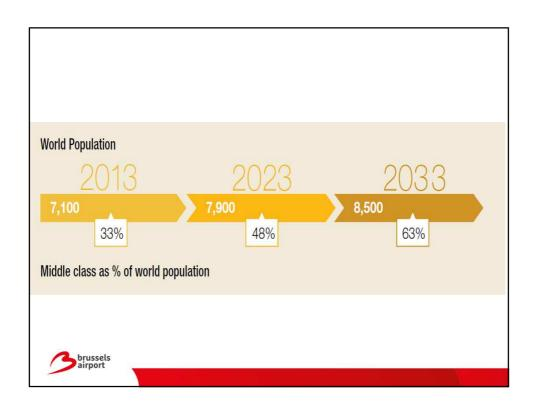


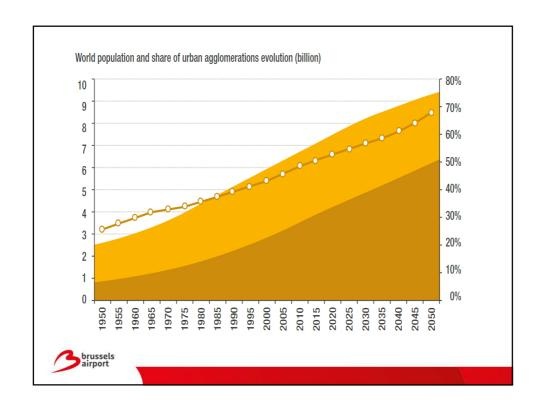
Luchthavens stimuleren

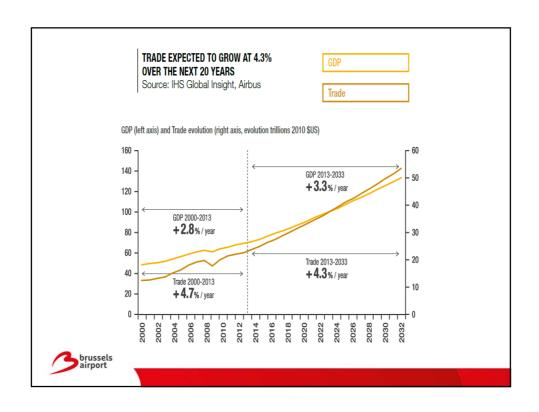
Tourisme
Handel
Investeringen
Werkgelegeneheid
Toegevoede waarde







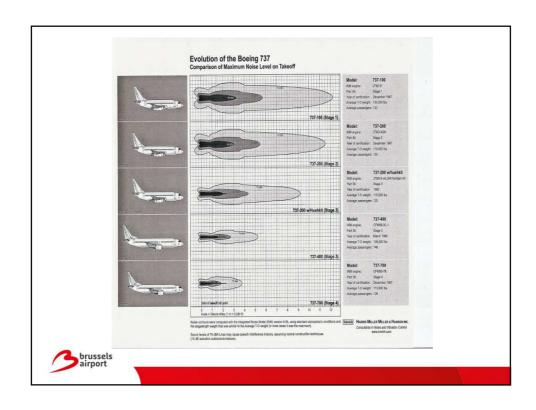




Cruciaal om te groeien in lijn met de markt
Belangrijk ons netwerk verder uit te kunnen bouwen






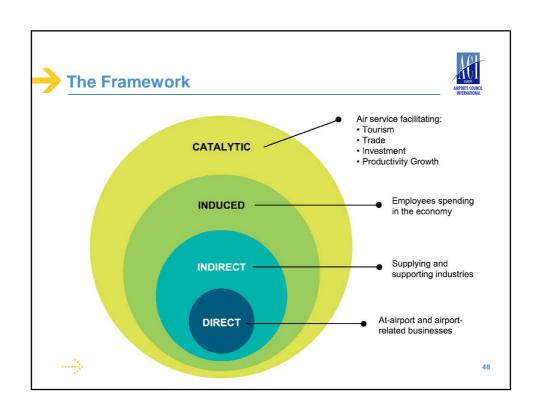














The Framework: Direct, Indirect & Induced



- Direct: Directly associated with the operation and management of activities at European airports
 - > Airport campus activities ('on-site') & nearby airport-related business activities



- Indirect: Up-stream industries that supply & support the activities at European airports
 - > Travel agencies, airframe assembly, in-flight catering preparation
- Induced: Employees of firms directly or indirectly connected to the airports spending their income in the economy
- Employee wage spending in other sectors of general economy





The Framework: Catalytic Impacts



- The way in which the airport faciliates the business and productivity of other sectors of the economy
 - > This distinguishes aviation from many other economic activities



Tourism



Foreign Direct Investment



Productivity Increases

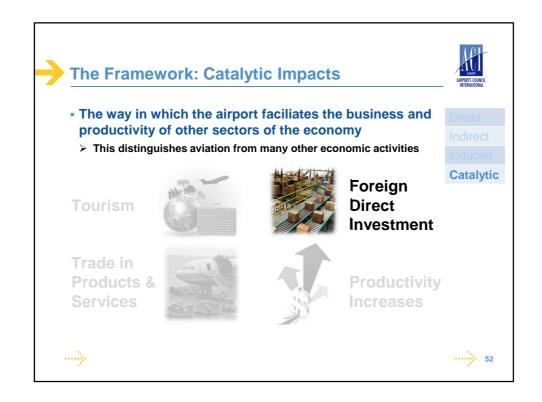
Trade in **Products & Services**



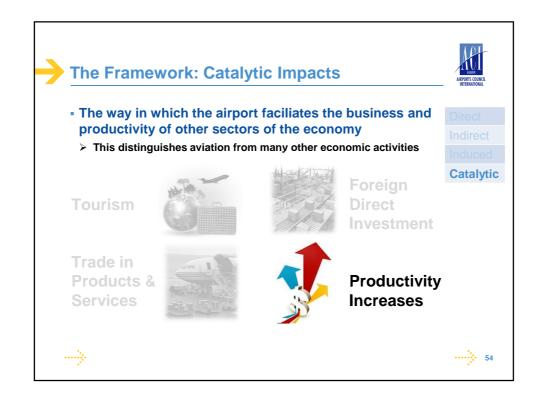


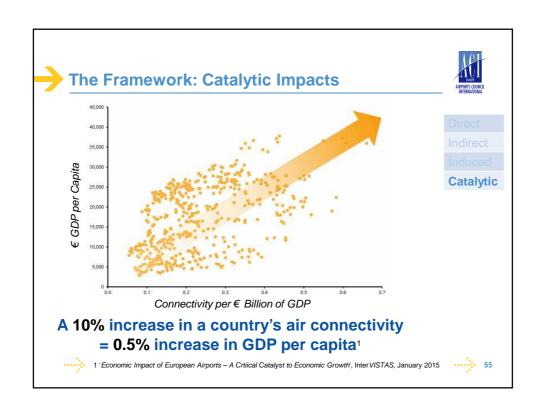




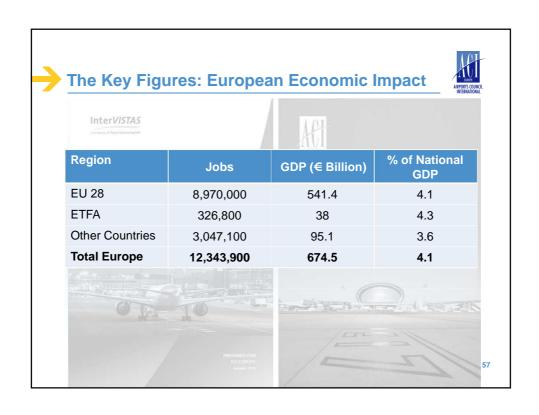


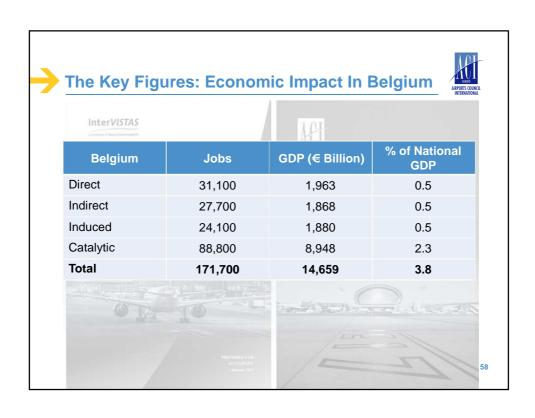














"Aandachtspunten betreffende de rol en de werking van Brussels Airport"

"Points d'attention au sujet du rôle et du fonctionnement de Brussels Airport"

Philippe Van Muylder

ESRBHG-voorzitter Président du CESRBC







Visie vanuit de Vlaams en Brusselse Regering

Ben Weyts

Vlaams minister van Mobiliteit, Openbare Werken, Vlaamse Rand, Toerisme en Dierenwelzijn

Vision du Gouvernement flamand et bruxellois

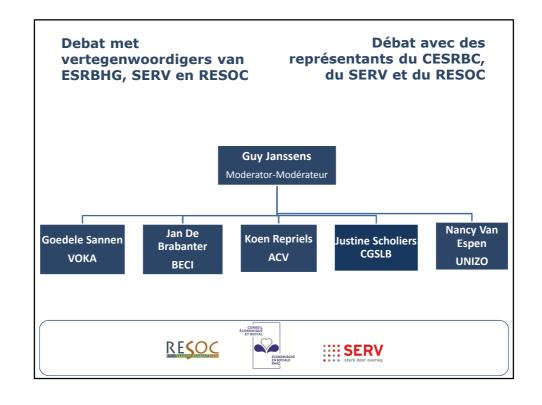
Didier Gosuin

Ministre du Gouvernement de la Région de Bruxelles-Capitale chargé de l'Economie et de l'Emploi









Heeft u een vraag?

Avez-vous une question?



Uitleiding - Mot de clôture

SERV-voorzitster Présidente du SERV

Caroline Copers



Met de trein naar huis? Vous prenez le train?

Luchthaven-Leuven Aéroport-Louvain	17:21, 17:38, 18:21
Luchthaven-Brussel Aéroport-Bruxelles	17:13, 17:26, 17:52, 18:13, 18:26
Luchthaven-Vilvoorde Aéroport-Vilvorde	17:11, 17:26, 17:42
Luchthaven-Antwerpen Aéroport-Anvers	17:11, 17:42, 18:11, 18:42





